

Always a little more flexible:

häwa Pendant Arm Systems, Lift Systems and Control Enclosures





Is there actually an efficient solution in the pendant arm system program that complies with our requirements?

The best solutions for human-machine interfaces are not created at the assembly line but while talking with you.

Angela Merola, Sales Director Export

As your personal hawa consultant, I'm always there for you - and I'm looking forward to your individual requirements.





Our customers always place high demands on pendant arm systems.

Sometimes bigger and sometimes smaller but very often requirements are quite different from standard.

These individual requirements are always the focus when you call hawa. We are convinced if we combine your experience and particular specifications with our experience over numerous projects the optimum solution can be achieved.





All customized solutions are based on our pendant arm systems which have been proven in thousands of applications. Our standard range of pendant arms with its ergonomic design and impressive function, its stability and very high load carrying capacity as well as it high flexibility, offers numerous application possibillities. On that basis, we, as full -service provider for control enclosures and pendant arm systems, firmly believe working together is the best method to being an asset to you, our customers.

Everything from a simple adjustment for better usage of enclosure space to ergonomically designed interfaces with design and functionality going perfectly hand in hand. We will do our very best to fulfill your and/or your customers' wishes if possible. We are not here to just sell you our products, we are here to do all we can to make your final product even better if we can.

Lift Systems	Page 06
HMA I-Lift Systems	Page 08
Pendant Arm Systems	Page 14
HMA I-Pendant Arm System	Page 16
Control Enclosures	Page 46
HLG Control Enclosures	Page 48
Part List	Page 52
Mounting Options HMA I-Lift Systems	Page 54
Mounting Options HMA I-Pendant Arm System Top Mounting	Page 55
Mounting Options HMA I-Pendant Arm System Floor Mounting	Page 56
Mounting Options HMA I-Pendant Arm System Ceiling Mounting	Page 57
Mounting Options HMA I-Pendant Arm System Wall mounting	Page 58
For your Notes	Page 59
häwa Product Portfolio	Page 62



häwa Lift Systems

häwa lift systems with internal cable duct, continuously adjustable lifting height and load capacity ranges up to 60 kg offer an unlimited array of standard and customized possibilities to meet your specific requirements.

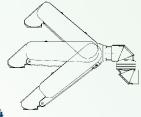












1 Rigid:

■ Load carrying capacity up to 60 kg

3 Appealing:

■ The internal cable duct with a cable passage of up to 40 mm diameter offers a compact and visually appealing machine-human interface

2 Flexible:

■ The HMA I-lift system offers individual configuration possibilities

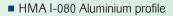
4 Functional:

Continuously adjustable lifting height with a stroke up to 1 m

Mounting options, see page 54

Configuration examples:

- HMA I-Lift 48
- HMA I-040 Round tube
- HMA I-080 Swivel tilt joint



- HMA I-080 Intermediate joint
- HMA I-080 Lift S
- HMA I-080 Profile tube
- HMA I-080 Joint
- HMA I-080 Control Enclosure Touch

- HMA I-Lift L
- HMA I-080 Profile tube
- HMA I-080 Joint
- HLG Control Enclosure Touch









häwa HMA I-Lift 48

- Continuously adjustable stroke limiter
- Variable swivel range up to 300°
- Max. cable passage: 25 x 19 mm
- Can be combined with HMA I-components and tubes



Advice from one of our hawa consultants:

You will find your häwa consultant in your vicinity under www.haewa.de/unternehmen/ihr-persoenlicher-ansprechpartner by entering your postal code



Product Description

Continuously adjustable suspension arm with internal cable duct with DVI connector

- Vertical swing angle +/-40° with continuously adjustable stroke limiter to +/-0°
- Fine adjustment of the load carrying capacity range by means of an adjusting screw
- Restraint-guided load suspension at the head joint
- Option: Automatic locking of the vertical movement in each position over the entire stroke

Scope of Delivery

■ HMA I-lift 48 complete with swivel joint and mounting hardware

Technical Data

■ Cable passage: max. 25 x 19 mm

■ Swivel range: max. 300°

■ Swivel range limiter: in 30° increments

Surface finish: Cover: RAL 7035; Bearing: RAL 7016

Note

■ Part list, see page 52/53

■ Mounting options from page 54

Stroke upwards/ downwards	Extension arm length	Load carrying capacity	Weight	Order No.
mm	mm	kg	kg	
210/210	500	1.5 – 31	10.9	7595-748x-2x-01
320/300	650	1.5 – 22	12.1	7595-748x-3x-01
420/400	800	1.5 – 21	13.3	7595-748x-4x-01
500/500	950	1.5 – 17.8	14.6	7595-748x-5x-01

Ordering Example

This will help you to find the correct order number:

- Choose your design:
 - 1 = Standard hanging
 - 3 = Standard hanging; stroke limiter

e.g.: for standard hanging:

7595-7481-xx-01

- Choose your required load capacity range:
 - e.g.: for load capacity range 2 = 6.0 8.5 kg for extension arm length 500:

7595-7481-x**2**-01

■ Choose the extension arm length:

2 = 500 mm

3 = 650 mm

4 = 800 mm

5 = 950 mm

e.g.: for extension arm length 500:

7595-7481-**2**2-01

Load capacity range	Ext. arm length 500 7595-748x-2x-01	Ext. arm length 650 7595-748x-3x-01	Ext. arm length 800 7595-748x-4x-01	Ext. arm length 950 7595-748x-5x-01
1	1.5 – 3.5 kg	1.5 – 3.0 kg	1.5 – 2.3 kg	1.5 – 2.0 kg
2	6.0 – 8.5 kg	3.0 – 7.0 kg	1.6 – 5.1 kg	1.5 – 3.8 kg
3	8.0 – 12.0 kg	6.0 – 10.0 kg	3.5 – 7.5 kg	4.8 – 6.8 kg
4	13.0 – 17.0 kg	10.0 – 14.0 kg	6.3 – 10.3 kg	5.6 – 9.6 kg
5	17.0 – 21.0 kg	13.0 – 17.0 kg	9.1 – 13.1 kg	7.6 – 11.6 kg
6	20.0 – 26.0 kg	16.0 – 22.0 kg	10.8 – 16.8 kg	10.0 – 15.0 kg
7	26.0 – 31.0 kg	-	16.1 – 21.1 kg	15.8 – 17.8 kg



häwa HMA I-Lift S

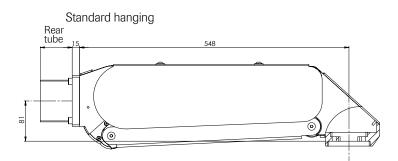
- Continuously adjustable stroke limiter
- Max. cable passage: 40 x 19 mm
- Can be combined with HMA I-components and HMA I-080 profile tubes

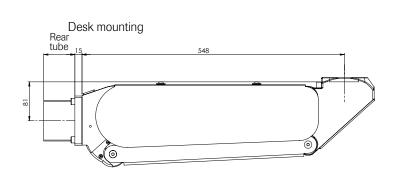


Advice from one of our hawa consultants:

On our website you can comfortably collect product-related downloads on a notepad and download them later as a







Product Description

Continuously adjustable suspension arm with internal cable duct for control enclosures

- Stroke limiter adjustable upwards in three increments: 0°, 20° and 40° and downwards continuously adjustable
- Fine adjustment of the load carrying capacity range by means of an adjusting screw
- Restraint-guided load suspension at the head joint
- Option: Automatic locking of the vertical movement in each position over the entire stroke

Scope of Delivery

■ HMA I-lift S complete with mounting hardware

Technical Data

- Technical drawings are available on www.haewa.com
- Cable passage: max. 40 x 19 mm
- Surface finish: Cover: RAL 7035; Bearing: RAL 7016

Note

- Part list, see page 52/53
- Mounting options from page 54

Stroke upwards/ downwards	Extension arm length	Load carrying capacity	Weight	Order No.
mm	mm	kg	kg	
260/250	548	5 - 60	13	7595-760x-xx-01

Ordering Example

This will help you to find the correct order number:

- Choose your design:
 - 1 = Standard hanging
 - 2 = Desk mounting
 - 3 = Standard hanging; stroke limiter
 - 4 = Desk mounting; stroke limiter
 - e.g.: for standard hanging:

7595-7601-xx-01

- Choose your required load capacity range:
 - e.g.: for load capacity range 1 = 5 10 kg: 7595-7601-x1-01

- Choose the lift connection tube length
 - 1 = 65 mm standard
 - 2 = 100 mm
 - 3 = 200 mm
 - 4 = 300 mm
 - 5 = 400 mm
 - 6 = 500 mm
 - e.g.: with rear tube 65 mm:
 - 7595-7601-**1**1-01

Load capacity	Weight	Max. system length	Max. system length
range		without intermediate joint	with intermediate joint
1	5 – 10 kg	2000 mm	2000 mm
2	7 – 13 kg	2000 mm	2000 mm
3	13 – 21 kg	2000 mm	2000 mm
4	18 – 28 kg	2000 mm	1800 mm
5	26 – 37 kg	1700 mm	1500 mm
6	36 – 52 kg	1300 mm	1100 mm
7	45 – 60 kg	1150 mm	1000 mm



häwa HMA I-Lift L

- Continuously adjustable stroke limiter
- Max. cable passage: 40 x 19 mm
- Can be combined with HMA I-080 components and HMA I-080 profile tubes

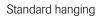


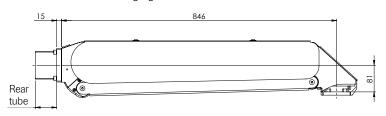
Advice from one of our hawa consultants:

At www.haewa.com you simply find your lift by filling in the order number under search.

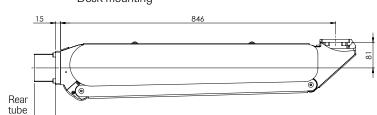


(52)





Desk mounting



Product Description

Continuously adjustable suspension arm with internal cable duct for control enclosures

- Stroke limiter upwards and downwards continuously adjustable
- Fine adjustment of the load carrying capacity range by means of an adjusting screw
- Restraint-guided load suspension at the head joint
- Option: Automatic locking of the vertical movement in each position over the entire stroke

Scope of Delivery

■ HMA I-lift L complete with mounting hardware

Technical Data

- Technical drawings are available on www.haewa.com
- Cable passage: max. 40 x 19 mm
- Surface finish: Cover: RAL 7035; Bearing: RAL 7016

Note

- Part list, see page 52/53
- Mounting options from page 54

Stroke upwards/ downwards	Extension arm length	Load carrying capacity	Weight	Order No.
mm	mm	kg	kg	
450/440	846	5 - 60	15	7595-768x-xx-01

Ordering Example

This will help you to find the correct order number:

- Choose your design:
 - 1 = Standard hanging
 - 2 = Desk mounting
 - 3 = Standard hanging; stroke limiter
 - 4 = Desk mounting; stroke limiter
 - z. B. for standard hanging:

7595-768**1**-xx-01

- Choose your required load capacity range:
 - e.g.: for load capacity range 1 = 5 10 kg: 7595-7601-x1-01

- Choose the lift connection tube length
 - 1 = 65 mm standard
 - 2 = 100 mm
 - 3 = 200 mm
 - 4 = 300 mm
 - 5 = 400 mm
 - 6 = 500 mm e.g. with rear tube 65 mm:
 - 7595-7601-**1**1-01

Load capacity range	Weight	Max. system length without intermediate joint	Max. system length with intermediate joint
1	5 – 10 kg	2000 mm	2000 mm
2	7 – 13 kg	2000 mm	2000 mm
3	13 – 21 kg	2000 mm	2000 mm
4	18 – 28 kg	1900 mm	1650 mm
5	26 – 37 kg	1600 mm	1400 mm
6	36 – 52 kg	1200 mm	1050 mm
7	45 – 60 kg	1000 mm	950 mm



häwa Pendant Arm Systems

häwa pendant arm systems with profile tubes which can be cut to any length and with continuous load-dependent inclination adjustment, a vast variety of components with swivel ranges up to 340° and high load capacity ranges offer an unlimited array of standard and customized possibilities to meet your specific requirements.







1 Robust:

 High load carrying capacity with or without intermediate joints

3 Functional:

 Profile tubes which can be cut to any required length with load-dependent inclination adjustment up to 4° by means of an adjusting screw

2 Flexible:

 The vast variety of components guarantees optimum configuration possibilities

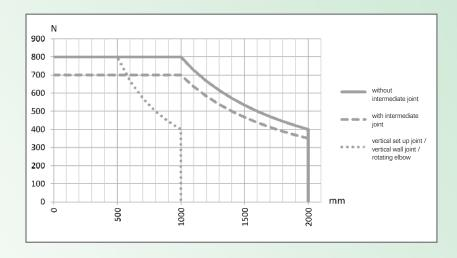
4 Easy Assembly:

 Components with removable lids for easy cable routing and tube mounting ensure an easy assembly of the häwa pendant arm system Mounting options, from page 54



The load carrying capacity of the system is dependent on the horizontal length of the profile tube.

All vertical outlets (see mounting options) as well as the weight of the installed cables over the entire pendant arm system (horizontal, vertical) must be considered in the load carrying capacity.





häwa HMA I-080 Foot Joint/Wall Flange

■ Cable passage: 55 x 43 mm





Product Description

Foot joint/wall flange for connecting of a HMA I-080 profile tube to vertical or horizontal surfaces.

- Ceiling mounting is possible
- Connection to a HMA I-profile tube is strain-relieved and torsion-resistant

Scope of Delivery

■ Foot joint/wall flange complete with seals, mounting hardware and accessories for inclination adjustment

Note

- Part list, see page 52/53
- Mounting options from page 54

Technical Data

- Technical drawings are available on www.haewa.com
- Position: for connection to machines or walls
- Protection class: according to IP54
- Cable passage: 55 x 43 mm
- Material: die-cast aluminum
- Surface finish: RAL 7016
- Weight: 0.6 kg

Order No.

7595-7401-06-01

häwa HMA I-040 Base Flange 48

■ Cable passage: Ø 48 mm



(24)

Product Description

Base flange for connecting of a HMA I-040 round tube with horizontal surfaces

Vertical alignment is possible by using an adjusting screw

Scope of Delivery

■ Base flange complete

Note

- Part list, see page 52/53
- Mounting options from page 54

Technical Data

- Technical drawings are available on www.haewa.com
- Position: for connection to machines or walls
- Protection class: according to IP54
- Cable passage: Ø 48 mm
- Material: die-cast aluminium
- Surface finish: RAL 7016
- Weight: 0.8 kg

Order No.

7595-7401-26-01



häwa HMA I-080 Pillar

■ Cable passage: at top and bottom Ø 60 mm, lateral Ø 50 mm



Product Description

Resistant pillar for rigid mounting of pendant arm systems on floor and ceiling

- With lateral cable outlet
- Length up to 2,200 mm; in 50 mm increments, each length available upon request

Scope of Delivery

■ Pillar complete

Note

- Part list, see page 52/53
- Mounting options from page 54
- Attention: Please contact your h\u00e4wa consultant for technical advice.

Technical Data

- Technical drawings are available on www.haewa.com
- Position: for connection to machines or walls
- Protection class: according to IP54
- Cable passage: at top and bottom Ø 60 mm, lateral Ø 50 mm
- Material: Sheet steel
- Surface finish: RAL 7035

Order No.

7595-7450-12-xxxx

häwa HMA I-080 Wall Joint

- Variable swivel range up to 300°
- Cable passage: 55 x 43 mm



Product Description

Wall joint for horizontal swiveling of the pendant arm

- Overhead mounting is possible
- Detachable lid for easy cable routing and mounting of a HMA I-080 profile tube
- Connection to a HMA I-080 profile tube is strain-relieved and torsion- resistant

Scope of Delivery

 Wall joint complete with seals, mounting hardware and accessories for inclination adjustment

Note

- Part list, see page 52/53
- Mounting options from page 54

Technical Data

- Technical drawings are available on www.haewa.com
- Position: for connection to machines or walls
- Protection class: according to IP54
- Cable passage: 55 x 43 mm
- Swivel range: max. 300°
- Swivel range limiter: in 30° increments.
 Factory-set 90°/90°
- Material: die-cast aluminium
- Surface finish: RAL 7016
- Weight: 4.1 kg

Accessoires » page 43

■ HLT Light adapter

Order No.

7595-7401-02-01



häwa HMA I-080 Vertical Wall Joint

- Variable swivel range up to 300°
- Cable passage: 55 x 43 mm



Product Description

Wall joint for vertical swiveling of the pendant arm

- Overhead mounting is possible
- Detachable lid for easy cable routing and mounting of a HMA I-080 profile tube

Scope of Delivery

Vertical wall joint complete with seals and mounting hardware

Note

- Part list, see page 52/53
- Mounting options from page 54

Technical Data

- Technical drawings are available on www.haewa.com
- Position: for connection to machines or walls
- Protection class: according to IP54
- Cable passage: 55 x 43 mm
- Swivel range: max. 300°
- Swivel range limiter: in 30° increments.
 Factory-set 150°/150°
- Material: die-cast aluminium
- Surface finish: RAL 7016
- Weight: 2.9 kg

Accessoires » page 43

HLT Light adapter

Order No.

7595-7401-02-02

häwa HMA I-080 Set-Up Joint

- Variable swivel range up to 300°
- Cable passage: 55 x 43 mm



Product Description

Set-up joint for horizontal swiveling of the pendant arm

- Ceiling mounting is possible
- Detachable lid for easy cable routing and mounting of a HMA I-080 profile tube
- Connection to a HMA I-080 profile tube is strain-relieved and torsion-resistant

Scope of Delivery

 Set-up joint complete with seals, mounting hardware and accessories for inclination adjustment

Note

- Part list, see page 54/55
- Mounting options from page 54

Technical Data

- Technical drawings are available on www.haewa.com
- Position: for connection to machines or walls
- Protection class: according to IP54
- Cable passage: 55 x 43 mm
- Swivel range: max. 300°
- Swivel range limiter: in 30° increments.
 Factory-set 150°/150°
- Material: die-cast aluminium
- Surface finish: RAL 7016
- Weight: 3.2 kg

Accessoires » page 43

■ HLT light adapter

Order No.

7595-7401-01-01



häwa HMA I-080 Vertical Set-Up Joint

- Variable swivel range up to 300°
- Cable passage: 55 x 43 mm



(27)

Product Description

Set-up joint for vertical swiveling of the pendant arm

■ Ceiling mounting is possible

Scope of Delivery

Vertical set-up joint complete with seals and mounting hardware

Note

- Part list, see page 52/53
- Mounting options from page 54

Technical Data

- Technical drawings are available on www.haewa.com
- Position: for connection to machines or walls
- Protection class: according to IP54
- Cable passage: 55 x 43 mm
- Swivel range: max. 300°
- Swivel range limiter: in 30° increments. Factory-set 150°/150°
- Material: die-cast aluminium
- Surface finish: RAL 7016
- Weight: 2.2 kg

Order No.

7595-7401-01-02

häwa HMA I-080 Set-Up Swivel Joint

- Variable swivel range up to 300°
- Cable passage: 55 x 43 mm



Product Description

Set-up swivel joint for horizontal swiveling of the pendant arm

 Detachable lid for easy cable routing and mounting of a HMA I-080 profile tube

Scope of Delivery

 Set-up swivel joint complete with seals, mounting hardware and accessories for inclination adjustment

Note

- Part list, see page 52/53
- Mounting options from page 54

Technical Data

- Technical drawings are available on www.haewa.com
- Position: for connection to machines or walls
- Protection class: according to IP54
- Cable passage: 55 x 43 mm
- Swivel range: max. 300°
- Swivel range limiter: in 30° increments.
 Factory-set 150°/150°
- Material: die-cast aluminium
- Surface finish: RAL 7016
- Weight: 5.3 kg

Order No.

7595-7401-60-01



häwa HMA I-080 Rotating Elbow

- Variable swivel range up to 300°
- Cable passage: 38 x 55 mm



Product Description

Rotating elbow for connecting a horizontal and a vertical HMA I-080 profile tube

- Detachable lid for easy cable routing and mounting of a HMA I-080 profile tube
- Connection to a HMA I-080 profile tube is strain-relieved and torsion-resistant

Scope of Delivery

 Rotating elbow complete with seals, mounting hardware and accessories for inclination adjustment

Note

- Part list, see page 52/53
- Mounting options from page 54

Technical Data

- Technical drawings are available on www.haewa.com
- Position: between 2 tubes
- Protection class: according to IP54
- Cable passage: 38 x 55 mm
- Swivel range: max. 300°
- Swivel range limiter: in 30° increments
 Factory-set: 150°/150°
- Material: die-cast aluminium
- Surface finish: RAL 7016
- Weight: 2.8 kg

Accessories » page 43

HLT light adapter

Order No.

7595-7401-25-01

häwa HMA I-080 Intermediate Joint

- Variable swivel range up to 300°
- Cable passage: 55 x 43 mm



Product Description

Intermediate joint for connecting two HMA I-080 profile tubes and for horizontal swiveling of the pendant arm

- Detachable lid for easy cable routing and mounting of a HMA I-080 profile tube
- Connection to a HMA I-080 profile tube is strain-relieved and torsion-resistant

Scope of Delivery

Intermediate joint complete with seals, mounting hardware and accessories for inclination adjustment

Note

- Part list, see page 52/53
- Mounting options from page 54

Technical Data

- Technical drawings are available on www.haewa.com
- Position: between 2 tubes
- Protection class: according to IP54
- Cable passage: 55 x 43 mm
- Swivel range: max. 300°
- Swivel range limiter: in 30° increments
 Factory-set: 150°/150°
- Material: die-cast aluminium
- Surface finish: RAL 7016
- Weight: 4.9 kg

Accessories » page 43

■ HLT light adapter

Order No.

7595-7401-03-01



häwa HMA I-080 Elbow

■ Cable passage: 55 x 43 mm



(6)

Product Description

Elbow for connecting a horizontal and a vertical HMA I-080 profile tube

- 90° angle (rigid)
- Overhead mounting is possible
- Detachable lid for easy cable routing and mounting of a HMA I-080 profile tube

Scope of Delivery

■ Elbow complete with seals and mounting hardware

Note

- Part list, see page 52/53
- Mounting options from page 54

Technical Data

- Technical drawings are available on www.haewa.com
- Position: between 2 tubes
- Protection class: according to IP54
- Cable passage: 55 x 43 mm
- Material: die-cast aluminium
- Surface finish: RAL 7016
- Weight: 1.4 kg

Accessories » page 43

■ HMA I-080 light adapter

Order No.

7595-7401-04-01

häwa HMA I-040 Elbow Adapter 48

■ Cable passage: Ø 48 mm



Product Description

For connecting a horizontal HMA I-080 profile tube with a vertical HMA I-040 round tube

- 90° angle (rigid)
- Overhead mounting is possible
- Detachable lid for easy cable routing and mounting of a HMA I-080 profile tube
- Drop protection by means of a screw M5

Scope of Delivery

Elbow adapter 48 complete with seals and mounting hardware

Note

- Part list, see page 52/53
- Mounting options from page 54

Technical Data

- Technical drawings are available on www.haewa.com
- Position: between 2 tubes
- Protection class: according to IP54
- Cable passage: Ø 48 mm
- Material: die-cast aluminium
- Surface finish: RAL 7016
- Weight: 0.8 kg

Accessories » page 44

■ HLT Light adapter 48

Order No.

7595-7401-16-01



häwa HMA I-080 Elbow Joint

- Variable swivel range up to 340°
- Cable passage: 55 x 43 mm



Product Description

Elbow joint for connecting a horizontal HMA I-080 profile tube to an enclosure

- Overhead mounting is possible
- Detachable lid for easy cable routing and mounting of a HMA I-080 profile tube
- Connection to a HMA I-080 profile tube is strain-relieved and torsion-resistant

Scope of Delivery

■ Elbow joint complete with seals and mounting hardware

Note

- Part list, see page 52/53
- Mounting options from page 54

Technical Data

- Technical drawings are available on www.haewa.com
- Position: for connection to enclosures
- Protection class: according to IP54
- Cable passage: 55 x 43 mm
- Swivel range: max. 340°
- Swivel range limiter: adjustable to 90°/90°. Factory-set: 170°/170°
- Material: die-cast aluminium
- Surface finish: RAL 7016
- Weight: 2.4 kg

Accessories > from page 38

- HLT light adapter
- HLT adjustable inclination adapter
- HLT adjustable narrow flange inclination adapter
- HLT inclination adapter 10°
- HLT narrow flange inclination adapter 10°
- HLT cable protection plate

Order No.

7595-7401-08-01

häwa HMA I-080 Narrow Flange Elbow Joint

- Variable swivel range up to 340°
- Cable passage: 55 x 43 mm



Product Description

Narrow flange elbow joint for connecting a horizontal HMA I-080 profile tube to an enclosure with low depth

- Overhead mounting is possible
- Detachable lid for easy cable routing and mounting of a HMA I-080 profile tube
- Connection to a HMA I-080 profile tube is strain-relieved and torsion-resistant

Scope of Delivery

 Narrow flange elbow joint complete with seals and mounting hardware

Note

- Part list, see page 52/53
- Mounting options from page 54

Technical Data

- Technical drawings are available on www.haewa.com
- Position: for connection to enclosures
- Protection class: according to IP54
- Cable passage: 55 x 43 mm
- Swivel range: max. 340°
- Swivel range limiter: adjustable to 90°/90°. Factory-set 170°/170°
- Material: die-cast aluminium
- Surface finish: RAL 7016
- Weight: 2.8 kg

Accessories » from page 42

- HLT light adapter
- HLT enclosure adapter VESA

Order No.

7595-7401-09-01



häwa HMA I-080 Joint

- Variable swivel range up to 340°
- Cable passage: 55 x 43 mm



Product Description

Joint for connecting a vertical HMA I-080 profile tube to an enclosure

Overhead mounting is possible

Scope of Delivery

■ Joint complete with seals and mounting hardware

Note

- Part list, see page 52/53
- Mounting options from page 54

Technical Data

- Technical drawings are available on www.haewa.com
- Position: for connection to enclosures
- Protection class: according to IP54
- Cable passage: 55 x 43 mm
- Swivel range: max. 340°
- Swivel range limiter: adjustable to 90°/90°. Factory-set: 170°/170°
- Material: die-cast aluminium
- Surface finish: RAL 7016
- Weight: 1.5 kg

Accessories > from page 38

- HLT adjustable inclination adapter
- HLT adjustable narrow flange inclination adapter
- HLT inclination adapter 10°
- HLT narrow flange inclination adapter 10°
- HLT cable protection plate

Order No.

7595-7401-05-01

häwa HMA I-080 Narrow Flange Joint

- Variable swivel range up to 340°
- Cable passage: 55 x 43 mm



Product Description

Narrow flange joint for connecting a vertical HMA I-080 profile tube to an enclosure with low depth

Overhead mounting is possible

Scope of Delivery

Narrow flange joint complete with seals and mounting hardware

Note

- Part list, see page 52/53
- Mounting options from page 54

Technical Data

- Technical drawings are available on www.haewa.com
- Position: for connection to enclosures
- Protection class: according to IP54
- Cable passage: 55 x 43 mm
- Swivel range: max. 340°
- Swivel range limiter: adjustable to 90°/90°. Factory-set: to 170°/170°
- Material: die-cast aluminium
- Surface finish: RAL 7016
- Weight: 1.9 kg

Accessories » page 42

■ HLT enclosure adapter VESA

Order No.

7595-7401-07-01



häwa HMA I-080 Narrow Flange Compact Joint

- Low height: 47 mm
- Variable swivel range up to 330°
- Cable passage: 55 x 43 mm





Product Description

Narrow flange compact joint for connecting a vertical HMA I-080 profile tube to an enclosure with low depth

- Overhead mounting is possible
- Can be used where space is at a premium

Scope of Delivery

Narrow flange compact joint complete with mounting hardware

Note

- Part list, see page 52/53
- Mounting options from page 54

Technical Data

- Technical drawings are available on www.haewa.com
- Position: for connection to enclosures
- Protection class: according to IP54
- Cable passage: 55 x 43 mm
- Swivel range: max. 330°
- Swivel range limiter: in 45° increments
 Factory-set 165°/120°
- Material: die-cast aluminium
- Surface finish: RAL 7016
- Weight: 1.1 kg

Order No.

7595-7401-14-01

häwa HMA I-040 Joint

■ Swivel range: 250°

■ Cable passage: Ø 48 mm



(12)

Product Description

For connecting a vertical HMA I-040 round tube 48 to an enclosure

Overhead mounting is possible

Scope of Delivery

■ Joint 48 complete with seals and mounting hardware

Note

- Part list, see page 52/53
- Mounting options from page 54

Technical Data

- Technical drawings are available on www.haewa.com
- Position: for connection to enclosures
- Protection class: according to IP54
- Cable passage: Ø 48 mm
- Swivel range: 250°
- Swivel range limiter: none
- Material: die-cast aluminium
- Surface finish: RAL 7016
- Weight: 0.7 kg

Order No.

7595-7401-17-01



häwa HMA I-040 Swivel-Tilt Joint VESA 100

- Swivel range 330°
- Vertical swivel range: 22,5°
- Cable passage 40 x 31 mm



Product Description

Component for connecting monitors to HMA I-040 round tubes

- Connection to VESA 100
- Detachable lid for easy cable routing

Scope of Delivery

Swivel-tilt joint complete with seal and mounting hardware

Note

- Part list, see page 52/53
- Mounting options from page 54

Technical Data

- Technical drawings are available on www.haewa.com
- Position: for connection to enclosures
- Cable passage: 40 x 31 mm
- Swivel range: 330°
- Swivel range limiter: none
- Vertical swivel range: 25°
- Material: die-cast aluminium
- Surface finish: RAL 7016
- Weight: 1.4 kg

Order No.

7595-7404-22-01

häwa HMA I-080 Rotofix

- Variable swivel range up to 330°
- Cable passage: Ø 60 mm



Product Description

Rotofix for direct attachment assembly

Scope of Delivery

■ Rotofix complete with seals and mounting hardware

Technical Data

- Technical drawings are available on www.haewa.com
- Position: direct attachment assembly
- Protection class: according to IP54
- Cable passage: Ø 60 mm
- Swivel range: max. 330°
- Swivel range limiter: adjustable to 90°/90°
- Material: die-cast aluminium
- Surface finish: RAL 7016
- Weight: 2 kg

Accessories » page 38

■ HLT inclination adapter 10°

Order No.

7595-7401-21-01



häwa HMA I-080 Profile Tubes

- Can be cut to any required length
- Load-dependent inclination adjustment
- Cable passage: 55 x 43 mm



(18)

Product Description

HMA I-080 profile tube for horizontal and vertical assembly

 Load-dependent inclination adjustment up to 4° by means of adjustment screws

Scope of Delivery

■ HMA I-080 profile tube without mounting hardware

Note

- Part list, see page 52/53
- Mounting options from page 54
- For a pendant arm system with an intermediate joint, the length of the individual profiles are variable up to max. 1500 mm.
- The total length of all horizontal profiles must not exceed 2000 mm.

Technical Data

- Technical drawings are available on www.haewa.com
- Protection class: according to IP54
- Cable passage: 55 x 43 mm
- Material: extruded aluminum profiles
- Surface finish: RAL 7035

Length	Weight	Order No.
mm	kg	
250	1.5	7595-7401-30-0250
500	3	7595-7401-30-0500
1000	6	7595-7401-30-1000
1500	9	7595-7401-30-1500
2000	12	7595-7401-30-2000

HMA I-Pendant Arm Systems

häwa HMA I-040 Round Tubes

- Can be cut to any required length
- Cable passage: Ø 40 mm



(19)

Product Description

HMA I-040 round tubes for vertical assembly

Scope of Delivery

■ HMA I-040 round tube without mounting hardware

Note

- Part list, see page 52/53
- Mounting options from page 54

Technical Data

- Technical drawings are available on www.haewa.com
- Protection class: according to IP54
- Cable passage: Ø 40 mm
- Material: extruded aluminum profiles
- Surface finish: RAL 7035

Length	Weight	Order No.
mm	kg	
250	1.1	7595-7401-40-0250
500	2.2	7595-7401-40-0500
750	3.3	7595-7401-40-0750
1500	6.6	7595-7401-40-1500



häwa HMA I-080 Inclination Adapter 10°

■ Cable passage: Ø 60 mm



(14)

Product Description

Inclination adapter 10° for fixed connection of enclosures, joints or elbow joints

■ 10° inclination

Scope of Delivery

Inclination adapter 10° complete with seals and mounting hardware

Note

- Part list, see page 52/53
- Mounting options from page 54

Technical Data

- Technical drawings are available on www.haewa.com
- Protection class: according to IP54
- Cable passage: Ø 60 mm
- Material: die-cast aluminium
- Surface finish: RAL 7016
- Weight: 0.3 kg

Order No.

7595-7401-10-01

HMA I-Pendant Arm Systems

häwa HMA I-080 Narrow Flange Inclination Adapter 10°

■ Cable passage: 57 x 60 mm



Product Description

Narrow flange inclination adapter 10° for fixed connection of enclosures with low depth, joints or elbow joints

■ 10° inclination

Scope of Delivery

Narrow flange inclination adapter 10° complete with seals and mounting hardware

Note

- Part list, see page 52/53
- Mounting options from page 54

Technical Data

- Technical drawings are available on www.haewa.com
- Protection class: according to IP54
- Cable passage: 57 x 60 mm
- Material: die-cast aluminium
- Surface finish: RAL 7016
- Weight: 0.5 kg

Accessories » page 42

■ HLT enclosure adapter VESA

Order No.

7595-7401-11-01



häwa HMA I-080 Adjustable Inclination Adapter

■ Vertical tilt range: 30°

■ Cable passage: Ø 65 mm





Product Description

Inclination adapter for connecting enclosures and joints

■ Inclination adjustment in 8° increments

Scope of Delivery

■ Inclination adapter with mounting hardware

Note

- Part list, see page 52/53
- Mounting options from page 54

Technical Data

- Technical drawings are available on www.haewa.com
- Protection class: according to IP54
- Cable passage: Ø 65 mm
- Vertical tilt range: 30°
- Material: die-cast aluminium
- Surface finish: RAL 7016
- Weight: 3.3 kg

Order No.

7595-7401-19-01

HMA I-Pendant Arm Systems

häwa HMA I-080 Adjustable Narrow Flange Inclination Adapter

- Vertical tilt range: 32°
- Cable passage: 32 x 60 mm



(26)

Product Description

Inclination adapter for connecting enclosures and joints

■ Inclination adjustment in 8° increments

Scope of Delivery

■ Inclination adapter complete

Note

- Part list, see page 52/53
- Mounting options from page 54

Technical Data

- Technical drawings are available on www.haewa.com
- Protection class: according to IP54
- Cable passage: 32 x 60 mm
- Vertical swivel range: 32°
- Material: die-cast aluminium
- Surface finish: RAL 7016
- Weight: 1 kg

Order No.

7595-7401-18-01



häwa HMA I-080 Enclosure Adapter VESA

■ Cable passage: 50 x 75 mm/75 x 75 mm





Product Description

- Connection according to VESA 75
- Detachable lid for easy cable routing

Scope of Delivery

 Enclosure adapter VESA complete with seals and mounting hardware

Note

- Part list, see page 52/53
- Mounting options from page 54

Technical Data

- Technical drawings are available on www.haewa.com
- Protection class: according to IP54
- Cable passage: 50 x 75 mm/75 x 75 mm
- Material: die-cast aluminium
- Surface finish: RAL 7016
- Weight: 1.2 kg

Accessories » page 45

■ VESA 100 adapter plate

Order No.

7595-7401-12-01

HMA I-Pendant Arm Systems

häwa HMA I-080 Light Adapter



(20)

Product Description

Light adapter for rigid fixing of signal lights

■ Connecting tube: Ø 25 mm

Scope of Delivery

■ Light adpater with seals and mounting hardware

Note

- Part list, see page 52/53
- Mounting options from page 54

Technical Data

- Technical drawings are available on www.haewa.com
- Protection class: according to IP54
- Material: die-cast aluminium
- Surface finish: RAL 7016
- Weight: 0.6 kg

Order No.

7595-7401-15-01



häwa HMA I-040 Light Adapter





Product Description

Light adapter for rigid fixing of signal lights

■ Connecting tube: Ø 25 mm

Scope of Delivery

■ Light adapter 48 with mounting hardware

Note

- Part list, see page 52/53
- Mounting options from page 54

Technical Data

- Technical drawings are available on www.haewa.com
- Protection class: according to IP54
- Material: die-cast aluminium
- Surface finish: RAL 7016
- Weight: 0.25 kg

Order No.

7595-7401-90-05

HMA I-Pendant Arm Systems

häwa HMA I-080 Cable Protection Plate



häwa HLT VESA 100 Adapter Plate





Product Description

Protects cabling from damage at enclosure cut-outs

Scope of Delivery

■ Cable protection plate with mounting hardware

Technical Data

- Technical drawings are available on www.haewa.com
- Protection class: according to IP54
- Material: die-cast aluminium
- Surface finish: RAL 7016
- Weight: 0.1 kg

Order No.

7595-7401-90-01

Product Description

For fixed connection of monitors with VESA 100 hole pattern

Scope of Delivery

■ VESA 100 adapter plate with seals and mounting hardware

Note

- Part list, see page 52/53
- Mounting options from page 54

Technical Data

- Technical drawings are available on www.haewa.com
- Protection class: according to IP54
- Material: die-cast aluminium
- Surface finish: RAL 7016
- Weight: 0.1 kg

Order No.

7595-7401-90-02



häwa Control Enclosures

häwa control enclosures are available in aluminum or any other material, with rear or front door, with or without handles, with cooling fins or closed, in customized dimensions according to your specific requirements.



Not a problem, we do it every day, just contact us!

info@haewa.com

Examples:



1 Flexible:

 Variable enclosure width and height dimensions

3 Spacious:

Installation depths from 130 mm to 420 mm



2 Funktional:

 Perfect combination possibilities with häwa pendant arm systems and häwa lift systems

4 Well conceived:

 HLG Cool enclosure with continuously finned aluminum side profiles providing an extremely high passive heat dissipation

HLG Basic

Extruded aluminum profiles

Profile depths 60, 90, 130 and 210 mm






HLG Touch

Easy handling through lateral handle flanges

Profile depths 60, 90, 130 and 210 mm





HLG Cool

Easy handling through lateral handle flanges

External and internal cooling fins

Profile depths 130 and 210 mm







häwa HLG Basic

■ Variable width and height dimensions



Product Description

Control enclosure made of extruded aluminum profiles

- Profile depths 60, 90, 130 or 210 mm
- Width and height are variable up to max. 600 x 700 mm
- It is possible to mount a door with the same profile
- Mounting of a pendant arm or lift system is possible at the rear panel. 90 mm and deeper enclosures can also be connected from the top or bottom

Scope of Delivery

■ 1 enclosure to your specifications

Note

See the explanation on page 51 for the configuration of your order number

Technical Data

- Version: extruded aluminum profiles
- Width: variable up to max. 600 mm
- Height: variable up to max. 700 mm
- Material:

Profile: extruded aluminum profile, Front panel and rear wall: 3 mm aluminium

Surface finish:

Profiles, front and rear panel: light anodized,

Corner profiles: RAL 7016

■ Protection class: according to IP54

Order No.

7505-xxxx-xx-1x

HLG Control Enclosures

häwa HLG Touch

- Variable width and height dimensions
- With integrated handle flange



Product Description

Control enclosure made of extruded aluminum profiles with lateral integrated handle flange

- Profile depths 60, 90, 130 or 210 mm
- Variable width and height up to max. 600 x 700 mm
- It is possible to mount a door with the basic profile
- Mounting of a pendant arm or lift system is possible at the rear panel. 90 mm and deeper enclosures can also be connected from the top or bottom

Scope of Delivery

■ 1 enclosure to your specifications

Note

 See the explanation on page 51 for the configuration of your order number

Technical Data

- Version: with integrated handle flange
- Width: variable up to max. 600 mm
- Height: variable up to max. 700 mm
- Material:

Profile: extruded aluminum profile, Front panel and rear wall: 3 mm aluminium

■ Surface finish:

Profiles, front and rear panel: light anodized Corner profiles: RAL 7016

■ Protection class: according to IP54

Order No.

7505-xxxx-xx-2x



häwa **HLG Cool**

- Variable width and height dimensions
- With integrated handle flange
- With cooling fins



Product Description

Control enclosure made of extruded aluminum profiles with lateral integrated handle flange

- The continuously finned aluminum side profile enables extremely high passive heat dissipation
- Profile depths 130 or 210 mm
- Variable width and height up to max. 600 x 700 mm
- It is possible to mount a door with the basic profile
- Mounting of a pendant arm or lift system is possible at the rear panel, 90 mm and deeper enclosures can also be connected from the top or bottom

Scope of Delivery

■ 1 enclosure to your specifications

See the explanation on page 51 for the configuration of your order number

Technical Data

- With integrated handle flange
- Width: variable up to max. 600 mm
- Height: variable up to max. 700 mm
- Material:

Profile: extruded aluminum profiles Front and rear panel: 3 mm aluminum

Surface finish:

Profiles, front and rear panel: light anodized

Corner profiles: RAL 7016

■ Protection class: according to IP54

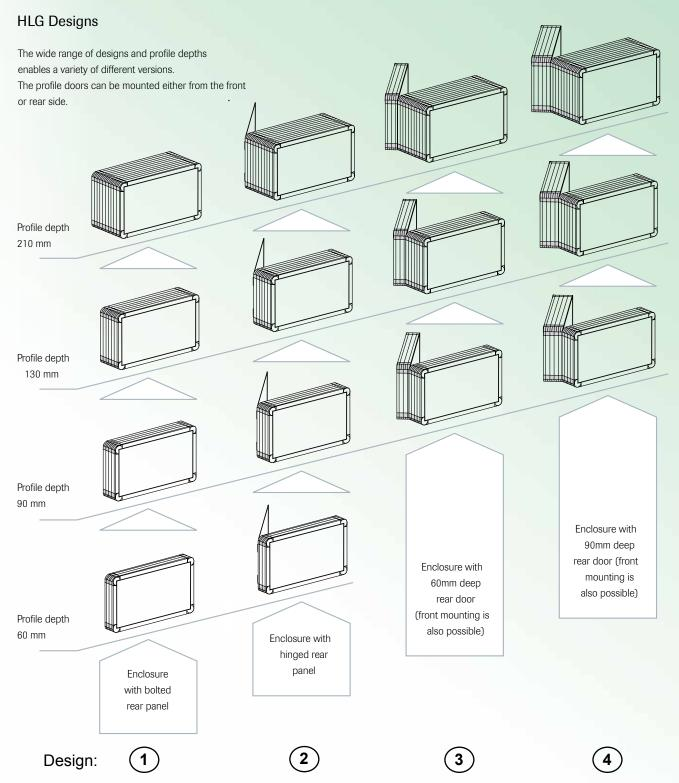
Order No.

7505-xxxx-xx-3x

This will help you to find the correct order number for your enclosure:

- HLG Basic (1), Touch (2) or Cool (3) Example: for HLG Basic: 7505-xxxx-xx-1x
- Depth 60 \dot{m} m (06), 90 mm (09), 130 mm (13) or 210 mm (21), Example for depth 90: 7505-xxxx-**09**-1x
- Example for width **500**: 7505-**50**xx-09-1x
- Example for height **600**: 7505-50**60**-09-1x
- Choose a design

Example with rear hinged panel (2): 7505-5060-09-12





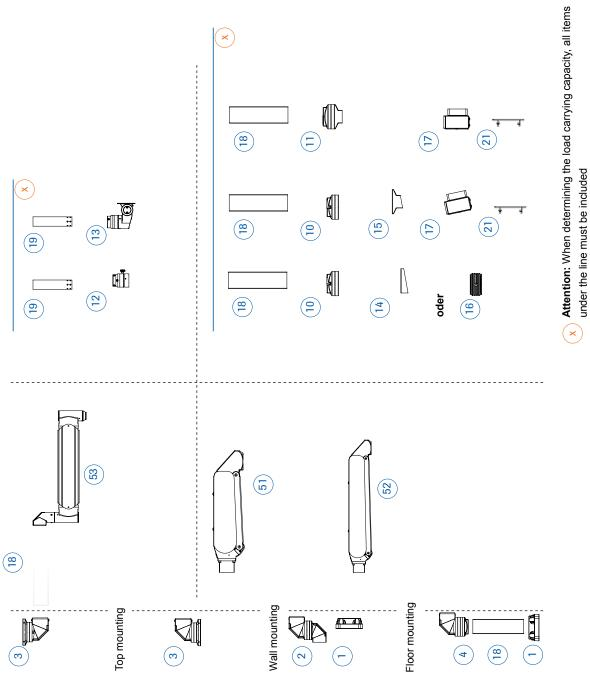
häwa Part list

Identification number	Description	Order No.
1	HMA I-080 Foot joint/wall flange	7595-7401-06-01
2	HMA I-080 Wall joint	7595-7401-02-01
3	HMA I-080 Set-up joint	7595-7401-01-01
4	HMA I-080 Rotating elbow	7595-7401-25-01
5	HMA I-080 Intermediate joint	7595-7401-03-01
6	HMA I-080 Elbow	7595-7401-04-01
7	HMA I-080 Elbow adapter HMA I-040	7595-7401-16-01
8	HMA I-080 Elbow joint	7595-7401-08-01
9	HMA I-080 Narrow flange elbow joint	7595-7401-09-01
10	HMA I-080 Joint	7595-7401-05-01
11)	HMA I-080 Narrow flange joint	7595-7401-07-01
12	HMA I-040 Joint	7595-7401-17-01
13	HMA I-040 Swivel-tilt joint VESA 100	7595-7404-22-01
14)	HMA I-080 Inclination adapter 10°	7595-7401-10-01
15)	HMA I-080 Narrow flange inclination adapter 10°	7595-7401-11-01
16	HMA I-080 Adjustable inclination adapter	7595-7401-19-01
(17)	HMA I-080 Enclosure adapter VESA	7595-7401-12-01
18	HMA I-080 Profile tubes	7595-7401-30-xxxx
19	HMA I-040 Round tubes	7595-7401-40-xxxx
20	HMA I-080 Light adapter	7595-7401-15-01
21)	HMA I-040 VESA 100 adapter plate	7595-7401-90-02
22	HMA I-040 Set-up swivel joint	7595-7401-60-01
23	HMA I-040 Narrow flange compact joint	7595-7401-14-01
24	HMA I-040 Base flange	7595-7401-26-01
25	HMA I-040 Pillar	7595-7450-12-xxxx

Identification number	Description	Order No.
(26)	HMA I-040 Adjustable narrow flange inclination adapter	7595-7401-18-01
27)	HMA I-040Vertical set-up joint	7595-7401-01-02
28	HMA I-040 Vertical wall joint	7595-7401-02-02
29	HMA I-040 Light adapter	7595-7401-90-05
(51)	HMA I-040 Lift S	7595-760x-xx-01
<u>(52)</u>	HMA I-040 Lift L	7595-768x-xx-01
53	HMA I-040 Lift	7595-748x-xx-01

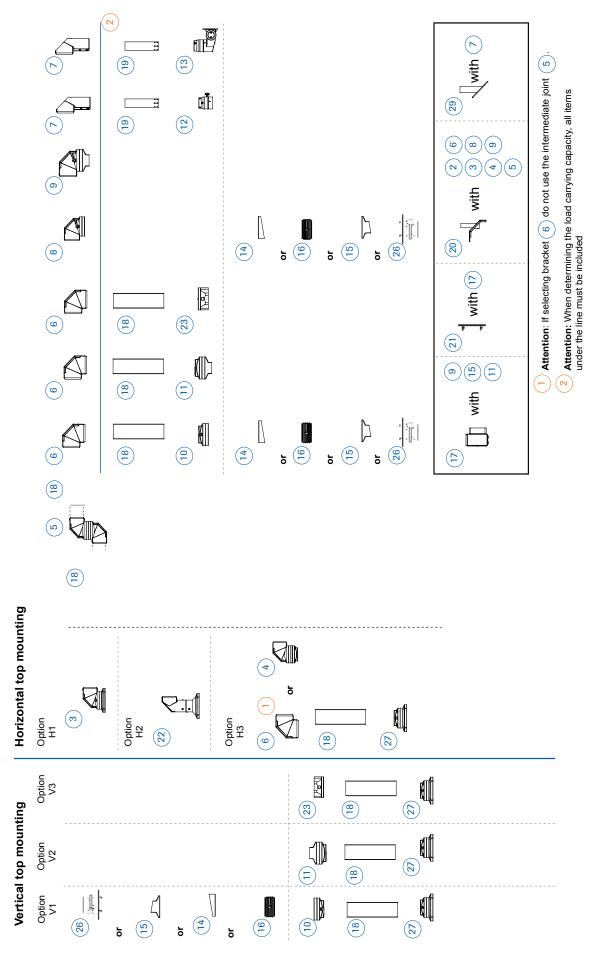


Mounting Options HLT Lift Systems



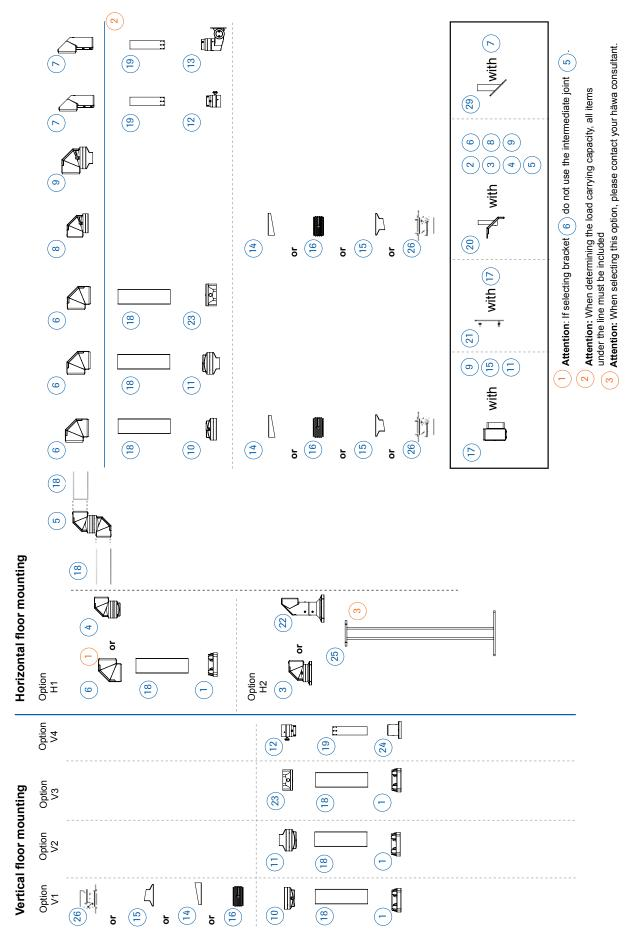
Ceiling mounting

Mounting Options HLT Pendant Arm System Top Mounting

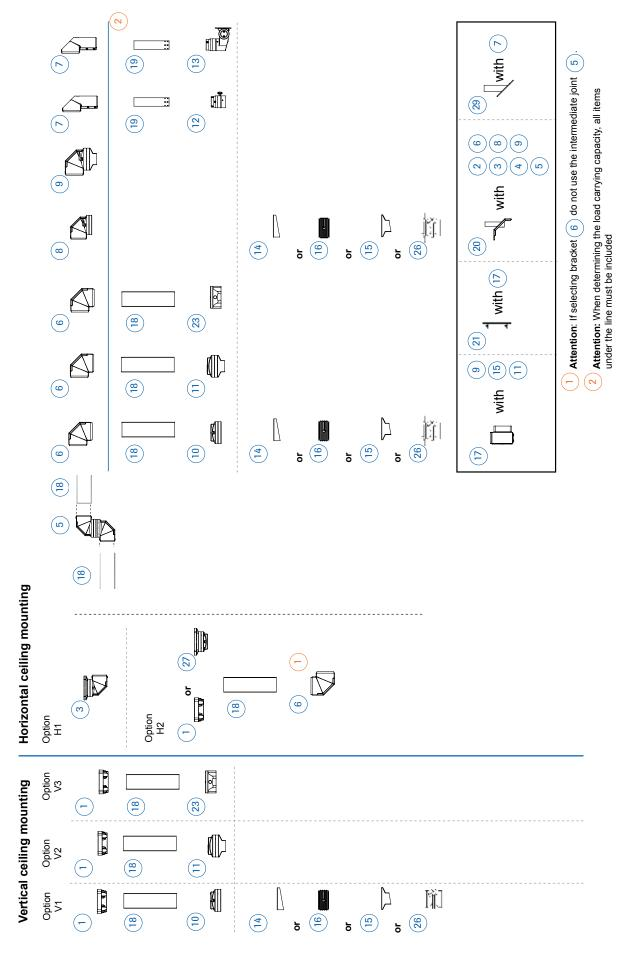




Mounting Options HLT Pendant Arm System Floor Mounting



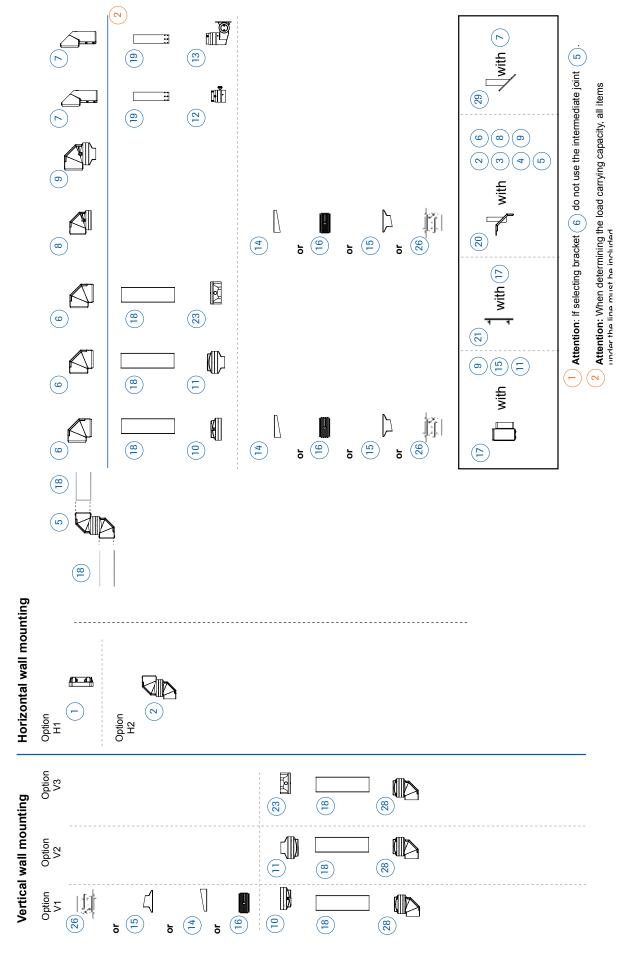
Mounting Options HLT Pendant Arm System ceiling mounting









Mounting Options HLT Pendant Arm System Wall Mounting




For Your Notes





For Your Notes











In every area as individual as your requirements: the häwa range of products

häwa - definitely the best solution

We are your reliable partner for well-conceived cabinet and enclosure systems, smart IT-solutions, effective thermal components, modular machine racks, functional cable ducts and practical tools. In particular when individual and flexible solutions are needed.

From the conceptual and structural design to manufacure and logistics including a fast delivery and maintenance service, we at häwa are your one-stop shop – your personal häwa consultant will always be there to assist you.

More than 400 committed staff members are available to find the best solution for your challenges and your budget. The result: high-quality products which will meet or even exceed your expectations – today and tomorrow.

häwa Product Portfolio









Our way to develop unique solutions for you:

Customer-oriented

We listen to you, we make your issues part of our planning, we consult and support you: as your partner, we work closely together with you – this is how we find solutions tailored to your needs.

Personally

We at häwa, rely on personal contact – your personal häwa consultant is always there for you, brings your ideas to life and is dedicated to accompanying you on your way to your optimal solution.

Reliable

Go for a trustworthy partner, on which you can rely in any situation – especially when the safety of components is at stake, i.e. when functional reliability is key. Our motto at häwa is: We keep our promises. This is what it's all about.

High-quality

We at häwa, have very high standards to provide excellent quality as proven by the DIN EN ISO 9001 2008 certification. The same applies to our consultancy and the service we provide. We do not rely on what we have already achieved – we are always striving for more for your benefit.

Thinking ahead

We come up with surprising ideas tailored to your individual requirements and smart solutions that always meet or even exceed your expectations – today and tomorrow. There is only one goal to pursue for us: Finding the best possible solution for your challenges.





häwa GmbH Industriestraße 12 D 88489 Wain Tel. +49 7353 98460 Fax +49 7353 1050 info@haewa.de www.haewa.de

Sachsenweg 3
Tel. +49 3762 95271/2
Fax +49 3762 95278
vertrieb.c@haewa.de

Theodor-Heuss-Str. 128
Tel. +49 203 346530
Fax +49 203 589785
vertrieb.d@haewa.de

Carl-Zeiss-Straße 7
Tel. +49 6181 493031
Fax +49 6181 494003
vertrieb.rm@haewa.de

Schmachtl GmbH
Pummererstraße 36
Tel. +43 732 76460
Fax: +43 732 785036
office.linz@schmachtl.at

CH 8967 Widen

häwa (Schweiz) ag Gyrenstrasse 5a Tel. +41 43 3662222 Fax +41 43 3662233 info@haewa.ch

DK 6400 Sonderborg

Eegholm A/S Grundtvigs Allé 165 - 169 Tel. +45 73 121212 Fax: +4573 121213 eegholm@eegholm.dk

E 48450 Etxebarri

hawea ibérica, s.l.
Poligono Leguizamón
Calle Guipuzcoa, Pab.9
Tel. +34 944 269521
Fax: +34 944 261087
hawea@ctv.es

F 67600 Sélestat

häwa France Sarl 22, Rue Roswag Tel. +33 6 72713309 info@haewa.fr

I 88489 Wain

häwa Italia Industriestraße 12 Tel. +49 7353 9846115 Fax +49 7353 1050 info@haewa.it

NL 7500 AC Enschede

hāwa Nederland B.V.
Postbus 136
Tel. +31 53 4321835
Fax +31 53 4303414
info@haewa.nl

SE 88489 Wain

häwa Schweden Industriestraße 12 Tel. +49 7353 98460 Fax +49 7353 1050 info@haewa.se

SE 192 79 Sollentua (only for tools)

Nelco Contact AB Bergkällawägen 29 Tel. + 46 8 7547040 Fax +46 8 7548051 info@nelco.se

USA Duluth, GA 30097

haewa Corporation 3768 Peachtree Crest Drive Tel. +1 770 9213272 Fax +1 770 9212896 info@haewa.com

RUS 88489 Wain

häwa Russland Industriestraße 12 Tel. +49 7353 9846 169 Fax +49 7353 1050 edgar.getz@haewa.de



CABINET SYSTEMS



X-FRAME



ENCLOSURES



ACCESSORIES



CLIMATE CONTROL



CABLE DUCTS



CUSTOMIZED SOLUTIONS



צ וחחו